


How to access Parent Teacher interviews

Parkdale Secondary College will be conducting Parent Teacher interviews using the Cisco WebEx meetings platform through Compass.

You do not have to sign up, or download any software Everything can be run through a web browser

- Open Google and search for Go PSC! and click on the link (https://www.parkdalesc.vic.edu.au/go)
- 2. Select Compass on the top row.





3. Type in your parent code and password.

Login Compass × +		×
O a parkdalesc-vic.compass.education/login.aspx?sessionstate=disabled		* 必 ☆
	Parkdale Secondary College	
	Username	
	bay0001	
	Password	
	Sign in	
	Remember me	
	Can't access your account?	
	100 -	

4. Click on the **people icon (1)** and **Conferences (2)** *Some information removed due to privacy*

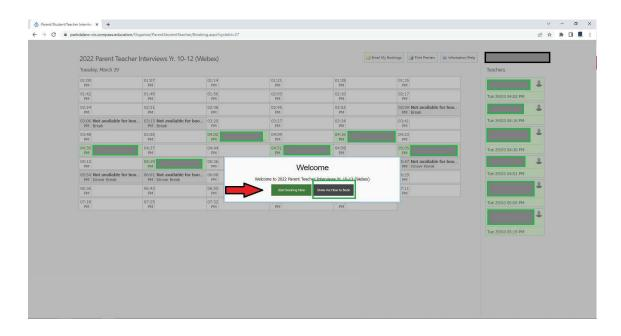
Home (Compass x +		~	-	σ	×
← → C ≜ parkdalesc-vic.compass.education	Le contracte de la contracte de	2 1	* 0	1 📕	1
ō Compass 🏶 🗎 / 💠 🗮				٠	-
2 Community	Payments Control Day you how that promotes can be made through Compass for school flees, events, and ushariny contributions? Day to be more information Day to be more information				



5. Click on **My Bookings**

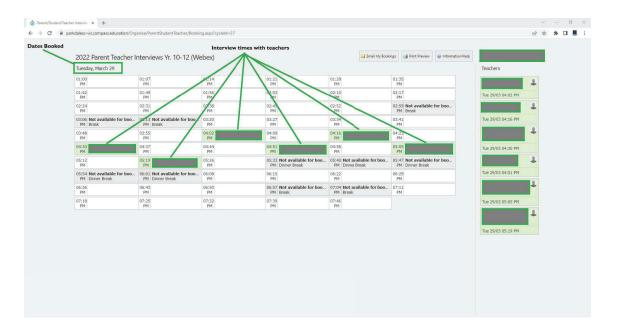
	Conferences Confer	
	mmer (111.111/ 1.21.111.1 / 101001/10) © Copyrid 2012 - Malika Abber	

6. Click on "**Start Booking Now**". If you have not booked then click on "**Show me how to book**" and it will run you through how to do it.

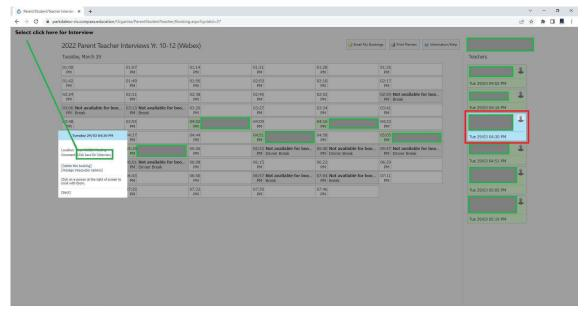




7. Here are the slots you have picked for interviews, click on the appropriate slot to bring up the information box.



8. After clicking on the green box, the meeting details will appear. The teacher you have selected on will also appear in blue on the right hand side of the screen. Click on "Click here for interview"



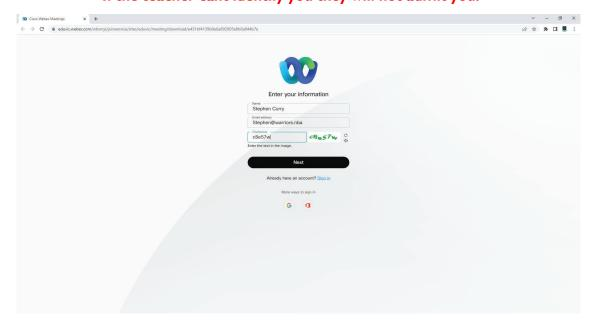


9. This will now take you to the personal meeting room of the teacher running the interview. You do not have to sign up or download anything. It may try to get you to install the software, Click Cancel.

If you wait 3-5 seconds the option will appear to "Join from your browser".

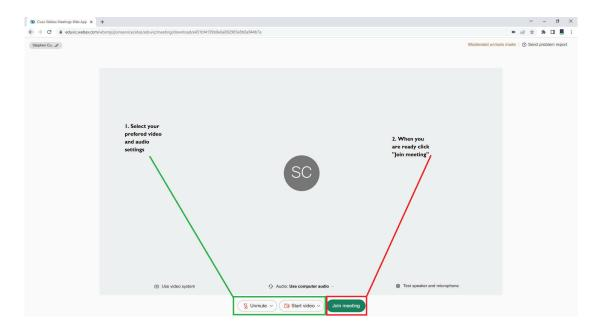
Cisco Webex Meetings × +		✓ - a ×
$\leftarrow \ \Rightarrow \ {\bf C}$ $\ \ {\bf \hat e}$ eduvic.webex.com/wbxmjs/joinservice/sites/eduvic/meeting/downlo	ad/e431bf4139b0e6a892905e8b0a944b7e	企 🎓 🖬 📕 :
webex	Open Webex? https://eduvic.webex.com wants to open this application.	Click cancel
	Always allow exhick websecom to open links of this type in the associated app	
	Click Open Webex on the prompt.	
If the	prompt doesn't appear, click Launch Mee	ting instead.
	Launch Meeting	
		wait 3 - 5 seconds and this link will appear
	Don't have Webex? Download it now.	
	Having trouble with the app? Join from your browser.	

10. This is the very important part. You need to make sure that you put your name so the teacher will be able to identify you and admit you into the meeting. Please type your full name and email address as it appears in Compass and enter the text in the image. If the teacher cant identify you they will not admit you.

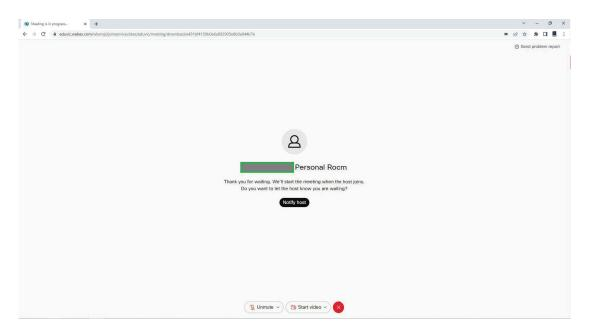




13. Select your preferred audio and video settings. Then click on **"Join meeting"**. It is recommended you switch both of these on so the teacher can see and hear you.



12. A "how to" may come up regarding your Audio and Video settings, skip it (unless you want to go through it). You may also need to give your browser access to your camera and microphone by clicking allow in your browser. You are now waiting in the lobby and the teacher will admit you when they are ready.



13.Once you have completed the interview please make sure you leave the room so the teacher can prepare for the next interview.